

8 OTGA Tsunami Ready Training

Ardito M. KODIJAT
Tony ELLIOTT (Consultant)

TOWS WG Task Team on Disaster Management and Preparedness

21-22 February 2021





4 Course breakdown

Course and Module Breakdown

		Introduction to Tsunami Ready	Tsunami Ready Indicators	Implementing Tsunami Ready	Facilitating Tsunami Ready
	Tsunami Ready for Decision Makers (Gov Officials, NDMO, DDMO, NTWC)				
•	Tsunami Ready for Community (Community Leader, Community DRM, NGO, DDMO)	2 x lectures: # hours Training program (Incl. Quiz)	2 x lectures: # hours Training program (Incl. Quiz)	2 x lectures: # hours	
	Tsunami Ready for Facilitators (Community DRM, NGOs, Students, Youth groups, DDMO)			Training program (Incl. Quiz)	4 x lectures: # hours Training program (Incl. Quiz)

3 Types of modules





Module 1 Tsunami Ready for Decision Makers Training for Government Officials i.e. from National or Local Disaster Management Offices, National Tsunami Warning Centres, Focal Points, and Donors

- 2 Courses (Course 1 2)
- 4 Lectures (Lecture 1 4)
- Approximately 4 x 45 minutes

Module 2 Tsunami Ready for Community Training for Community leaders, Non-Governmental Organizations (NGOs), Civil Society Organizations (CSOs), Academics and Scientists, Community members, Private, Business, Tourisms sectors, etc.

- 3 Courses (Course 1 3)
- 6 Lectures (Lecture 1 6)
- Approximately 6 x 45 minutes

Module 3
Tsunami Ready for
Facilitators

Training for Disaster Risk Reduction Facilitators for Disaster risk reduction workers and volunteers who are interested in assisting the community in capacity building for tsunami preparedness, etc.

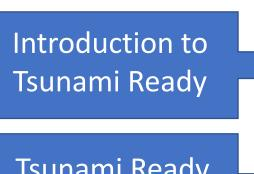
- 4 Courses (Course 1 4)
- 10 Lectures (Lecture 1 10)
- Approximately 12 x 45 minutes

	Introduction to	Tsunami Ready	Implementing Tsunami Ready	Facilitating Tsunami Ready
Tsunami Ready for Decision Makers (Gov Officials, NDMO, DDMO, NTWC)	Isunami Ready	indicators	Isunami Ready	Isunami Ready
Tsunami Ready for Community (Community Leader, Community DRM, NGO, DDMO)	2 x lectures: # hours Training program (Incl. Quiz)	2 x lectures: # hours Training program (Incl. Quiz)	2 x lectures: # hours	
Tsunami Ready for Facilitators (Community DRM, NGOs, Students, Youth groups, DDMO)			Training program (Incl. Quiz)	4 x lectures: # hours Training program (Incl. Quiz)





Course Objectives



- What is Tsunami Ready
- Why is it important
- What is the benefit of implementing Tsunami Ready

Tsunami Ready Indicators

- What are the indicators
- Why are these indicators

Implementing Tsunami Ready

- What do community do to start to implement Tsunami Ready
- Who are the stakeholder and the technical organization
- How to approach the organizations

Facilitating ____
Tsunami Ready ____

- What does each of these indicator means and the relation of each indicators
- How to work on each of the Indicators





Course Lectures

Course 1
Introduction to
Tsunami Ready

Lecture 1: What is Tsunami Ready and what are the benefits to the Community?

<u>+</u> 1 x 45 minutes (25 slides)

Lecture 2: What is the process for implementing Tsunami Ready?

<u>+</u> 1 x 45 minutes (28 slides)

Course 2
Tsunami Ready
Indicators

Lecture 3: Overview of the Tsunami Ready Indicators

<u>+</u> 1 x 45 minutes (21 slides)

Lecture 4: How do the indicators relate to each other and the community?

<u>+</u> 1 x 45 minutes (22 slides)





Course 3
Implementing
Tsunami Ready

Lecture 5: How does a community start to implement Tsunami Ready?

<u>+</u> 1 x 45 minutes (24 slides)

Lecture 6: Who are the stakeholders and technical organisations involved?

<u>+</u> 1 x 45 minutes (12 slides)

Course 4
Facilitating
Tsunami Ready

Lecture 7: How to achieve the indicators – ASSESSMENT

<u>+</u> 1 x 45 minutes (32 slides)

Lecture 8: How to achieve the indicators – PREPAREDNESS

<u>+</u> 2 x 45 minutes (96 slides)

Lecture 9: How to achieve the indicators - RESPONSE

<u>+</u> 1 x 60 minutes (52 slides)


Lecture 10: Engaging the community in a participatory approach

<u>+</u> 1 x 60 minutes (51 slides)

OTGA Tsunami Tsunami Ready Training




Examples of the PPT Slides Lecture 1: What is Tsunami Ready and what are the benefits to the Community








Examples of the PPT Slides Lecture 7: How to achieve the indicators – ASSESSMENT







Examples of the PPT Slides Lecture 8: How to achieve the indicators – Preparedness







Follow Up on TR OTGA Training Course

- 1. Consult with Tsunami Unit and OTGA
- 2. Consult with Tsunami Ready Experts
- 3. Intro / Course information slides (after the cover): Objective of the lecture and what they will learn from this lecture
- 4. Link to references, i.e. articles, videos, news
- 5. Voice over by lecturer
 - 1. Narration for each slides
 - 2. Recording the video voice for each slides
- 6. Quizzes

Thank you



Acknowledgements:

Tony ELLIOTT (Consultant)



Ardito M. KODIJAT

a.kodijat@unesco.org

UNESCO-IOC Indian Ocean Tsunami Information Centre
IOTIC-BMKG Programme Office

Disaster Risk Reduction and Tsunami Information Unit
UNESCO Jakarta Office

Follow us



iotic.ioc-unesco.org www.iotsunami.org



facebook.com/iotsunami



iotsunami



@iotsunami



youtube.com/iotsunami



iotic@unesco.org